

# Housing, health and human rights

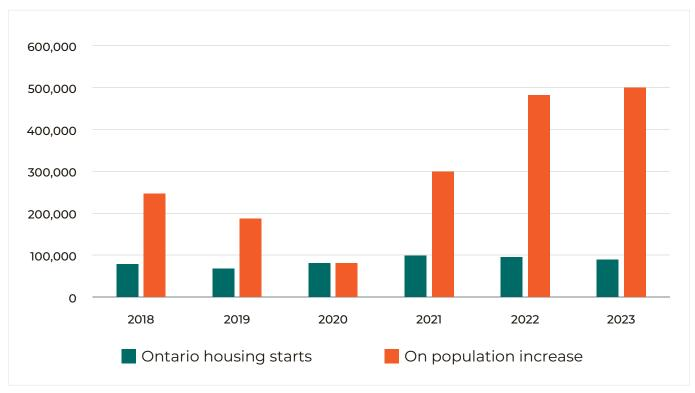
Affordable housing is defined in many contexts as housing that costs less than 30 per cent of household before-tax income. It applies to any type of housing.

**Social housing** (sometimes known as community housing) is government-assisted housing or rental housing supplements that provide lower-cost rental units or rent subsidies to households with low-to-moderate incomes. Rural and urban Indigenous-specific housing options are also typically classed as "social housing".

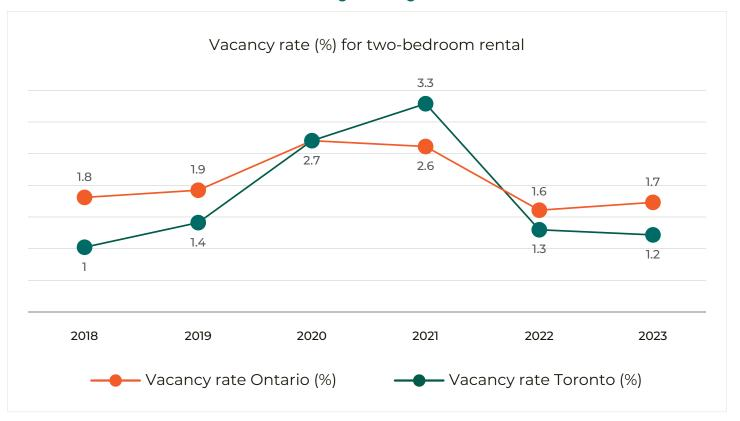
**Supportive housing** is social housing with medical and/ or social support services included to help people live independently.

**Core housing need** measures the dwelling's state of repair, its size in relation to the number of occupants, and its affordability. Someone is in core housing need if their housing is in a state of disrepair, overcrowded or unaffordable.

## Ontario housing starts vs. population increase<sup>1</sup>



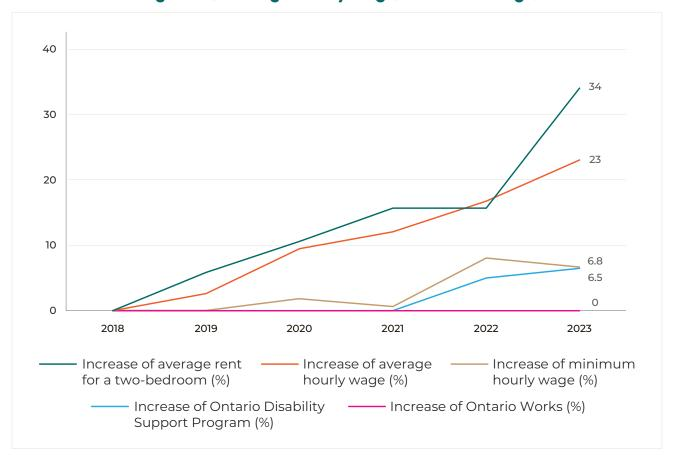
## Overall housing shortage in Ontario<sup>2</sup>



# Rent increase guideline vs. average rent increase - Ontario<sup>3</sup>



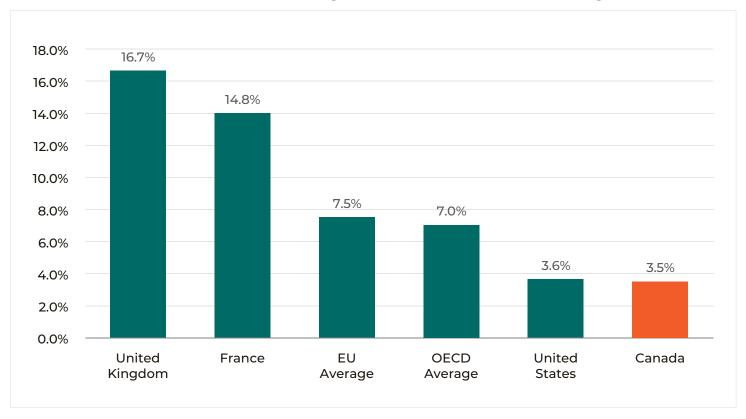
### Increase of average rent, average hourly wage, minimum wage, ODSP and OW<sup>4</sup>



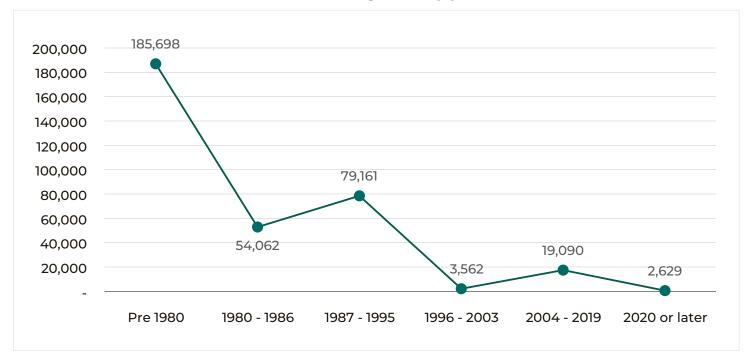
# Housing unaffordability among renters in Ontario<sup>5</sup>



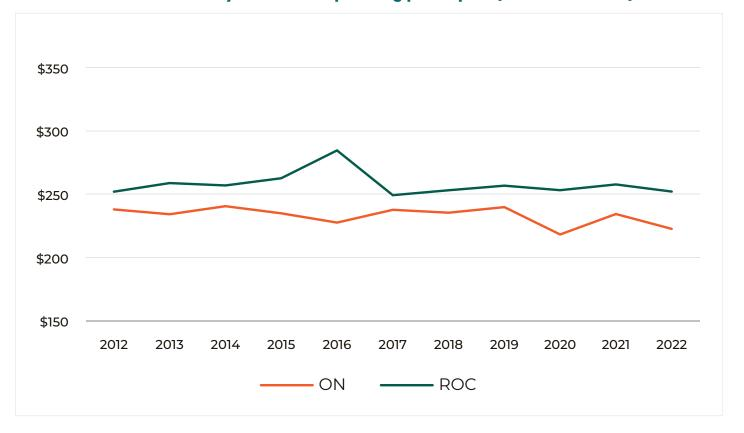
## Number of social housing units as a share of total housing<sup>6</sup>



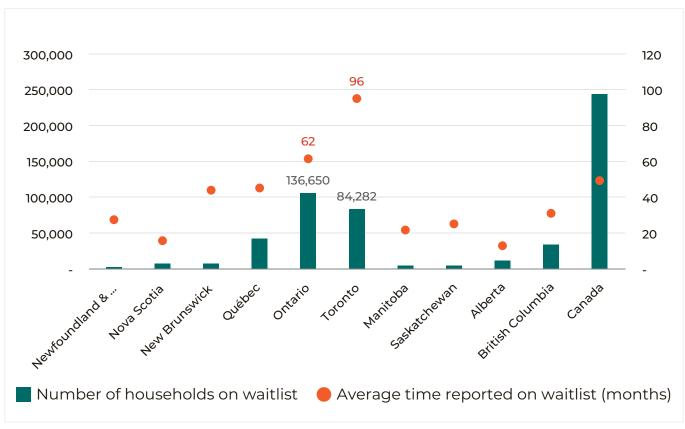
# Number of social and affordable housing units by year of construction - Ontario<sup>7a</sup>



# Consolidated provincial-territorial and local governments housing and community amenities spending per capita (constant 2022\$)7b



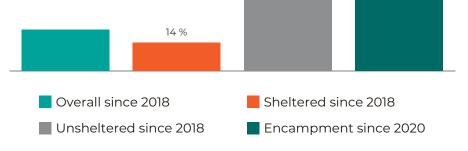
# Ontario social housing demand<sup>8</sup>



#### Homelessness counts increase in Canada<sup>9</sup>

Homelessness - the situation of an individual, family or community without stable, safe, permanent, appropriate housing, or the immediate prospect, means and ability of acquiring it. It is often the result of what is known as systemic or societal barriers, including a lack of affordable and appropriate housing, the individual/household's financial, mental, cognitive, behavioural or physical challenges, and/or racism and discrimination.

 Canadian Observatory on Homelessness



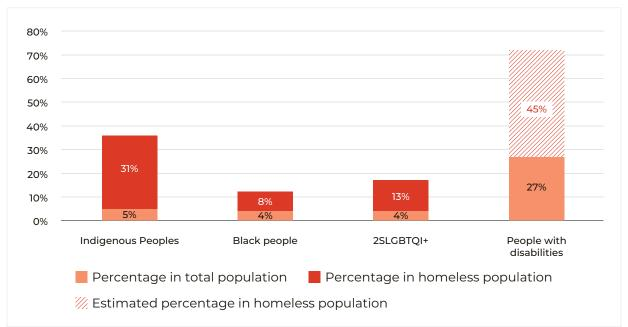
88 %

80 %

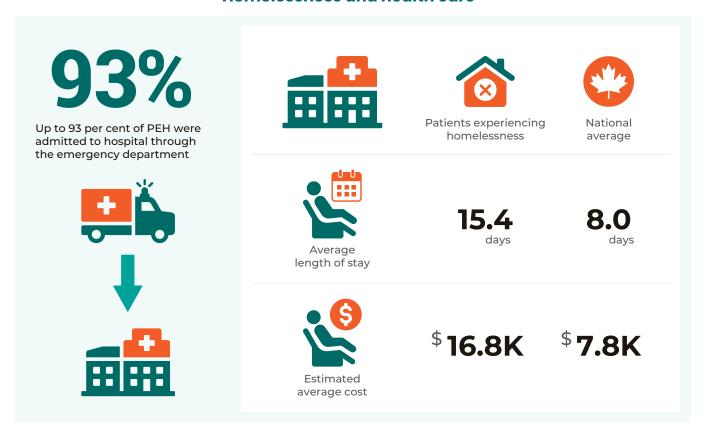
# Health impacts for People Experiencing Homelessness (PEH)<sup>10</sup>

| 7%  | 29%  | 17 years                     | 93%   |
|---|--|------------------------------|---|
| of PEH<br>hospitalization is<br>due to cellulitis | of PEH hospitalization<br>due to substance<br>use & mental illness | Average reduced<br>life span | of PEH admitted<br>to hospital via<br>emergency<br>department |
| Increased infection and mobidity                  | Increased mental illness   | Increased mortality          | Lack of access to primary care                                |

# Percentage of four equity-deserving groups in total population vs. unhoused population $^{\rm n}$



#### Homelessness and health care<sup>12</sup>



### Average cost of public services per month<sup>13</sup>



### References

- Statistics Canada. <u>Population estimates on July 1, by age and gender (statcan.gc.ca)</u>, <u>Government of Canada. Canada Mortgage and Housing Corporation</u>, <u>housing starts</u>, <u>under construction and completions</u>, <u>all areas</u>, <u>annual (statcan.gc.ca)</u>
- 2. Canada Mortgage and Housing Corporation (CMHC) data. Full view (cmhc-schl.gc.ca)
- 3. CMHC. <u>CMHC Rental Market Survey</u>, Government of Ontario. <u>Residential rent increases | ontario.ca</u> Adapted from: <u>The Monitor | Rent control in Ontario is full of loopholes (monitormag.ca)</u>
- 4. CMHC. Full view (cmhc-schl.gc.ca), Statistics Canada. Employee wages by industry, annual (statcan. gc.ca), Government of Canada. General Hourly Minimum Wage Rates in Canada since 1965 Canada. ca, Income Security Advocacy Centre, ODSP & OW rates charts. https://incomesecurity.org/topic/social-assistance-rates/
- 5. CMHC. 2024, <u>Canadian Housing Survey Data Tables</u> (<u>cmhc-schl.gc.ca</u>) <u>Table 15.2</u> Statistics Canada. <u>Dimensions of core housing need, by tenure including first-time homebuyer and social and affordable housing status (statcan.gc.ca</u>)
- 6. Canadian Alliance to End Homelessness. <u>2023\_National\_Housing\_Accord.pdf</u> (<u>nationbuilder.com</u>), Organisation for Economic Co-operation and Development (OECD) <u>OECD</u> (<u>oecd-ilibrary.org</u>)
- a. Number of social and affordable housing units by year of construction Ontario. CMHC. 2024. <u>Social and Affordable Housing Survey Rental Structures Data Tables | CMHC (cmhc-schl.gc.ca)</u>, CMHC. 2024. <u>Canadian Housing Survey Data Tables (cmhc-schl.gc.ca)</u>
  - b. Consolidated provincial-territorial and local governments housing and community amenities spending per capita (constant \$2022): Statistics Canada. <u>Canadian Classification of Functions of Government (CCOFOG)</u> by consolidated government component (statcan.gc.ca), Statistics Canada. <u>Consumer Price Index, annual average, not seasonally adjusted (statcan.gc.ca)</u>, Statistics Canada. <u>Population estimates on July 1, by age and gender (statcan.gc.ca)</u>
- 8. CMHC. Canadian Housing Survey Data Tables (cmhc-schl.gc.ca)
- 9. Government of Canada. Housing, Infrastructure and Communities Canada Everyone Counts 2020-2022 Results from the Third Nationally Coordinated Point-in-Time Counts of Homelessness in Canada, Government of Canada. Housing, Infrastructure and Communities Canada Homelessness Data Snapshot: Findings from the 2022 National Survey on Homeless Encampments
- 10. Richard, L., Carter, B., Wu, L., & Hwang, S. W. (2024). Disparities in all-cause mortality among people experiencing homelessness in Toronto, Canada during the COVID-19 pandemic: A cohort study. Frontiers in Public Health, 12. <a href="https://doi.org/10.3389/fpubh.2024.1401662">https://doi.org/10.3389/fpubh.2024.1401662</a>, The Canadian Institute for Health Information (CIHI). Hospital data sheds light on patients experiencing homelessness | CIHI
- 11. Government of Canada. 2023. Housing, Infrastructure and Communities Canada Everyone Counts 2020-2022 Results from the Third Nationally Coordinated Point-in-Time Counts of Homelessness in Canada, Alzheimer Society of Canada, et al. 2017. UN Submission: Meeting Canada's obligations to affordable housing and supports for people with disabilities to live independently in the community. Canada-ARCHDisabilityLawCenter.pdf (ohchr.org)
- 12. Canadian Institute for Health Information. <u>Hospital data sheds light on patients experiencing homelessness | CIHI</u>
- 13. Auditor General of Ontario. 3.14 Social and Affordable Housing (auditor.on.ca)